

### DOMINA PRO 900 - FRY TOP

## FTBG98TLR



# 2/3 SMOOTH 1/3 RIBBED PLATE GAS TOP

### **TECHNICAL DATA:**

Chromed plate	0
Lined plate	•
Smooth plate	•
External dimensions - WxDxH (cm)	80x90x25
Total power (kW)	18.4
IPX5	•

#### **ADDITIONAL TECHNICAL DATA:**

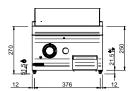
Nr. Burners 9 kW	2
Worktop dimensions - WxD (cm)	70x69x1,5
Weight (kg)	100
Volume (m3)	0.4

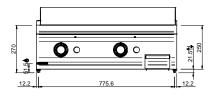
The cooking plate with rounded front corners in smooth steel, with polished or solid chrome finish, has a thickness of 15 mm.

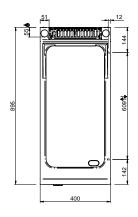
Teflon cap (as option) easy to remove to facilitate the claning operations and the discharge of grease into a removable stainless steel basin with capacity up to 2,5 liters. In 70 cm models it's possible to differentiate cooking thanks to independent gas burners/electric heating elements.

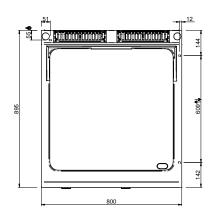
The chrome finishing allows to cook different foods in succession without the risk of transferring smells and flavors, thus avoiding having to clean the griddle plate between different cooking. More than facilitating cleaning operations, the chrome finishing is characterized by lower dispersion of heat, making the working environment more comfortable.













INGRESSO GAS / GAS INLET (EN 10226-1) Ø M 1/2"



LEGENDA SIMBOLI / LEGEND

INGRESSO ACQUA / WATER INLET Ø M 1/2"



ATTACCO EQUIPOTENZIALE / EQUIPOTENTIAL



ALIMENTAZIONE ELETTRICA / POWER SUPPLY



SCARICO ACQUA / OLII WATER / OILS DRAIN



REGOLAZIONE PIEDINI / FEET ADJUSTMENT (h 0/+50) /TOP VERSION (h 0/+5)